Deutsche Bank Polska S.A.

Poland

Market Commentary

Poland Daily

HEADLINES...

USA: Non-farm productivity fell by 0.2% q/q in Q3 (annualized)

DEU: ZEW expectations index rose by 12.8pts to 10.7pts in December.

EMU: ZEW expectations index rose by 12.2pts to 11.2pts in December.

FRA: Industrial production rose by 0.4% m/m and fell by 0.2% y/y in December.

THE DAY AHEAD...

USA: FOMC decision, inflation (Nov), core inflation (Nov)

TODAY'S FOCUS:

Today economic calendar contains FOMC decision (DB expects rates on hold) and US inflation and core inflation for November.

Date

11 December 2019

Arkadiusz Krześniak

Chief Economist (+48) 22 579 9105 arkadiusz.krzesniak@db.com



Figure 2: Yield on 5Y POLGB

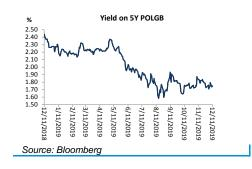
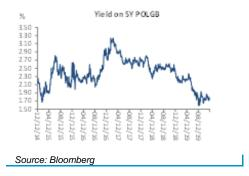


Figure 3: Yield on 5Y POLGB – long term trend



DIARY (Today)

| Country | GMT | Release | DB Expected Actua | al Consensus |
|---------|-------|----------------------|-------------------|---------------|
| USA | 13:30 | Inflation (Nov) | 0.3% | 0.2% (2.0%) |
| USA | 13:30 | Core inflation (Nov) | 0.3% | 0.2% (2.3%) |
| USA | 19:00 | FOMC decision | 1.50%- 1.75% | 1.50% - 1.75% |

Source: Deutsche Bank Estimates and Bloomberg Finance LP



Foreign Exchange

Today in the morning the zloty was unchanged versus the USD and was unchanged versus the EUR compared to the yesterday's NBP fixing. The zloty should be moving today within a range of PLN4.2750-4.3000 per EUR.

Today the euro firmed by 0.1% versus the USD ahead of FOMC decision today in the evening.

Fixed Income

The yields on Poland's government bonds were practically unchanged in all tenors.

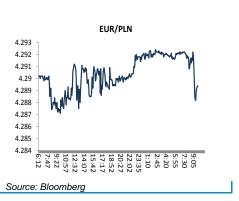
Interest Rates

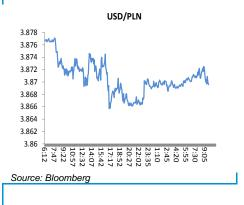
Today the O/N bid rate should be within a range of 1.00%-1.30%. Swap rates were unchanged in all tenors.

Equities

Yesterday the Dow Jones index closed 0.10% down and the S&P 500 index was 0.11% down. Today in the morning the FTSE 100 index was 0.03% up, the CAC 40 index was 0.24% down and the DAX index was 0.02% up. The Nikkei index closed 0.08% down. Today in the morning the WIG20 index was 0.28% down and the WIG index was 0.26% down.

Polish local market data 11 December 2019 (8:30 GMT)







Source: Bloomberg

| Currency | | | | USD/PLN | | | EUR/PLN | | |
|----------|---------|-------------|--------|-----------|-------------|---------|----------|---------|--------|
| (mid) | Today | Last fixing | Change | forwards | bid | offer | forwards | bid | offer |
| USD/PLN | 3.8692 | 3.8711 | 0.0% | SPOT | 3.8687 | 3.8697 | SPOT | 4.2882 | 4.2893 |
| EUR/PLN | 4.2888 | 4.2880 | 0.0% | S/N | 3.8687 | 3.8697 | S/N | 4.2889 | 4.2901 |
| GBP/PLN | 5.0856 | 5.0945 | -0.2% | 1W | 3.8686 | 3.8697 | 1W | 4.2899 | 4.2911 |
| CHF/PLN | 3.9288 | 3.9251 | 0.1% | 1M | 3.8673 | 3.8686 | 1M | 4.2976 | 4.2990 |
| SEK/PLN | 0.4088 | 0.4059 | 0.7% | 2M | 3.8671 | 3.8684 | 2M | 4.3055 | 4.3072 |
| NOK/PLN | 0.4218 | 0.4209 | 0.2% | 3M | 3.8668 | 3.8683 | 3M | 4.3130 | 4.3148 |
| DKK/PLN | 0.5739 | 0.5738 | 0.0% | 6M | 3.8667 | 3.8685 | 6M | 4.3378 | 4.3403 |
| CAD/PLN | 2.9250 | 2.9233 | 0.1% | 12M | 3.8665 | 3.8695 | 12M | 4.3840 | 4.3884 |
| CZK/PLN | 0.1680 | 0.1680 | 0.0% | | | | | | |
| | | | | | | 1-day | T-bills | Today's | 1-day |
| | | | | WIBOR | Last fixing | change | (mid) | opening | change |
| EUR/USD | 1.1084 | 1.1077 | 0.1% | O/N | 1.58 % | bp | | | |
| USD/JPY | 108.75 | 108.60 | 0.1% | 1W | 1.58 % | bp | | | |
| GBP/USD | 1.3145 | 1.3160 | -0.1% | 1M | 1.63 % | bp | 1M | | |
| USD/CHF | 0.9849 | 0.9862 | -0.1% | 3M | 1.70 % | bp | 3M | % | bp |
| EUR/JPY | 120.54 | 120.29 | 0.2% | 6M | 1.79 % | bp | 6M | % | bp |
| EUR/GBP | 0.8433 | 0.8417 | 0.2% | 9M | 1.80 % | bp | 9M | % | bp |
| USD/CAD | 1.3228 | 1.3242 | -0.1% | 12M | 1.84 % | bp | 12M | % | bp |
| FRAs | Last | | | | Today's | 1-day | T-Bonds | Today's | 1-day |
| (mid) | closing | | | IRS (mid) | opening | change | (mid) | opening | change |
| 1X2 | 1.61 | 1X7 | 1.78 | 2Y | 1.70 % | 2 bp | 2Y | 1.42 % | 0 bp |
| 2X3 | 1.61 | 3X9 | 1.78 | 5Y | 1.65 % | -1 bp | 5Y | 1.75 % | 1 bp |
| 1X4 | 1.69 | 6X12 | 1.74 | 10Y | 1.70 % | -1 bp | 10Y | 2.00 % | -1 bp |
| 3X6 | 1.69 | | | 5Y-2Y | -5 bp | -2 bp | | | |
| 6X9 | 1.66 | | | 10Y-5Y | 5 bp | 0 bp | | | |
| 9X12 | 1.63 | | | 10Y-2Y | 0 bp | o -3 bp | | | |



Appendix 1

Important Disclosures

Additional information available upon request

Deutsche Bank Polska S.A. represents that the data contained in this publication are of information nature only, and the content presented herein does not constitute an offer within the meaning of Art. 66 of the Civil Code of 23 April 1964, an invitation to offer or a recommendation to enter into any transaction. This publication may not be treated as advice and does not perform any function of advice. All information used in this publication has been obtained from generally accessible sources which are generally recognized as reliable. Deutsche Bank Polska S.A. has exercised due diligence to verify the above information and bring it up to date, but it disclaims any and all liability for its accuracy or completeness, or for any damage that the Client or third parties may incur as a result of decisions made in reliance on the information contained in this publication.

The transactions or products listed herein may not be appropriate for all investors. Before making a decision on entering into a transaction or acquiring a product the Client should, without relying only on the information provided in this publication, make an independent assessment of the economic risk of such transaction and his ability to incur it, its tax and legal nature, the legal consequences of the transaction and potential benefits and losses associated with it, as well as assess the market characteristics.

The assumptions, simulations and opinions contained in this publication constitute the sole judgment of Deutsche Bank Polska S.A.'s / persons preparing it as at the date of publication of this document which is subject to change without a requirement to publish it. Any and all projections are based on assumptions pertaining to market conditions and there is no guarantee that any projected results will be achieved. Past performance is not a guarantee of future results.

Deutsche Bank Polska S.A. represents that the information presented above should not be in any case treated by the Client as Deutsche Bank Polska S.A.'s recommendation or advice. This publication may not be duplicated or distributed in any way, in particular through mass media, without the prior written consent of Deutsche Bank Polska S.A., al. Armii Ludowej 26, 00-609 Warsaw, NIP no. 676-01-07-416, District Court for the capital city of Warsaw, 12th Corporate Division of the National Court Register, file number KRS 0000022493, share capital PLN 1,744,449,384 paid up in full.

Analyst Certification

The views expressed in this report accurately reflect the personal views of the undersigned lead analyst(s). In addition, the undersigned lead analyst(s) has not and will not receive any compensation for providing a specific recommendation or view in this report. Arkadiusz Krześniak