Deutsche Bank Polska S.A.



Poland

Macroeconomic Commentary

Poland: Weekly Macroeconomic Update

Date 3 June 2019

Arkadiusz Krześniak Chief Economist

(+48) 22 579 9105 arkadiusz.krzesniak@db.com

LAST WEEK:

In April registered unemployment rate fell to 5.6% from 5.9% in March. According to the Labour Force Survey (LFS), unemployment rate in Q1 2019 rose to 3.9% from 3.8% in Q4 2018. According to the LFS the lowest unemployment rate was in Q2 2018 and amounted to 3.6%.

Government proposed to increase minimal monthly gross wage to PLN2450 in 2020 from PLN2250 in 2019 and PLN2100 in 2018. Government also proposed to hike minimal hourly wage to PLN16.00 in 2020 from PLN14.70 in 2019 and PLN13.70 in 2018.

Central budget deficit narrowed to –PLN75mn in the period of January-April from – PLN4.48bn in the period of January-March.

According to minutes from MPC meeting held on May 15, MPC members stressed that despite recent hike in inflation in April (mainly due to rise in food and fuel prices), inflation remained at moderate level. Some MPC members expressed a view that inflation would remain steady in the coming quarters but some MPC members expressed a view that rise in prices of services might lead to higher consumer inflation. MPC agreed that interest rates should remain unchanged in the coming quarters. Some MPC members said that should fiscal expansion, rise in wages and higher energy prices endanger realization of inflation target in medium term it might be justified to consider an increase in the NBP interest rates in the coming quarters.

Real GDP growth in Q1 2019 amounted to 1.5% q/q and 4.7% y/y and was higher than flash GDP growth of 1.4% q/q and 4.6% y/y. In Q1 personal consumption rose by 3.9% y/y, public consumption rose by 6.4% y/y and investments in fixed assets rose by 12.6% y/y. Domestic demand increased by 4.2% y/y in Q1. In Q1 2019 GDP growth was generated mainly by personal consumption (that contributed 2.4 perc. points to GDP), investments in fixed assets (+ 1.6 p.p) and public consumption (+1.1 p.p). Net exports in Q1 contributed 0.7 p.p. to GDP growth.

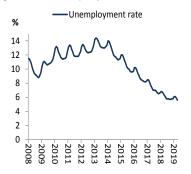
THIS WEEK:

In May manufacturing PMI fell to 48.8 pts from 49.0 pts in April. In May output, new orders and exports declined again albeit at slower pace than in the beginning of the year. Both level of employment and purchasing activity declined. In May final goods stocks were reduced and inflationary pressure was the lowest in two and a half years.

Inflation for May (due on Tuesday) should amount to 0.3% m/m and 2.3% y/y.

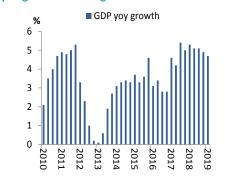
On Wednesday the MPC should keep interest rates unchanged and will likely maintain their guidance for steady interest rates in the coming quarters.

Figure 1:Unemployment rate



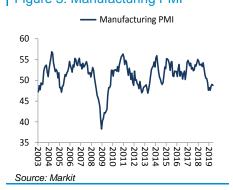
Source: GUS

Figure 2: GDP growth



Source: GUS

Figure 3: Manufacturing PMI



Poland: Weekly Macroeconomic Update



DIARY (this week)

Date	GMT	Release/Event	DB Expected	Actual	Consensus
Jun-3	7:00	Manufacturing PMI (May)	48.5	48.8	49.0
Jun-4	8:00	Inflation (May)	0.3% (2.3%)		0.3% (2.4%)
Jun-5		MPC decision	1.50%		1.50%

Source: Deutsche Bank Estimates, Reuters and Bloomberg Finance LP

FX and interest rate forecasts

						WIBOR	WIBOR	EURIBOR	LIBOR	CPI	Yield on 10Y	
	EUR/PLN	USD/PLN	CHF/PLN	GBP/PLN	EUR/USD	3M	6M	3M	USD 3M	(Poland)	POLGB	
(end of period)												
Jun-19	4.279	3.855	3.799	4.973	1.110	1.72	1.79	-0.31	2.55	2.3	2.75	
Jul-19	4.276	3.869	3.794	5.030	1.105	1.72	1.80	-0.31	2.60	2.5	2.80	
Aug-19	4.273	3.884	3.789	5.088	1.100	1.72	1.80	-0.30	2.62	2.5	2.85	
Sep-19	4.269	3.846	3.784	5.077	1.110	1.72	1.80	-0.30	2.65	2.6	2.86	
Oct-19	4.266	3.809	3.780	5.066	1.120	1.72	1.80	-0.30	2.65	2.7	2.90	
Nov-19	4.263	3.773	3.775	5.055	1.130	1.72	1.80	-0.30	2.65	3.0	2.90	
Dec-19	4.260	3.737	3.770	5.045	1.140	1.72	1.80	-0.30	2.65	3.1	2.95	
Jan-20	4.253	3.720	3.758	5.038	1.143	1.73	1.81	-0.30	2.65	3.5	3.00	
Feb-20	4.247	3.703	3.747	5.031	1.147	1.74	1.82	-0.30	2.65	3.3	3.05	
Mar-20	4.240	3.687	3.736	5.023	1.150	1.75	1.85	-0.30	2.65	3.1	3.10	
Apr-20	4.233	3.671	3.724	5.016	1.153	1.80	1.90	-0.28	2.65	2.7	3.15	
May-20	4.227	3.654	3.713	5.009	1.157	1.80	1.90	-0.27	2.65	2.6	3.15	

Note: Due to Regulation (EU) 2016/1011 of the European Parliament and of the Council of 8 June 2016 on indices used as benchmarks in financial instruments and financial contracts or to measure the performance of investment funds and amending Directives 2008/48/EC and 2014/17/EU and Regulation (EU) No 596/2014 the way of calculation of WIBOR rates and their values may be subject to change.

Source: Deutsche Bank Polska S.A.

Poland: Weekly Macroeconomic Update



Appendix 1

Important Disclosures

Additional information available upon request

Deutsche Bank Polska S.A. represents that the data contained in this publication are of information nature only, and the content presented herein does not constitute an offer within the meaning of Art. 66 of the Civil Code of 23 April 1964, an invitation to offer or a recommendation to enter into any transaction. This publication may not be treated as advice and does not perform any function of advice. All information used in this publication has been obtained from generally accessible sources which are generally recognized as reliable. Deutsche Bank Polska S.A. has exercised due diligence to verify the above information and bring it up to date, but it disclaims any and all liability for its accuracy or completeness, or for any damage that the Client or third parties may incur as a result of decisions made in reliance on the information contained in this publication.

The transactions or products listed herein may not be appropriate for all investors. Before making a decision on entering into a transaction or acquiring a product the Client should, without relying only on the information provided in this publication, make an independent assessment of the economic risk of such transaction and his ability to incur it, its tax and legal nature, the legal consequences of the transaction and potential benefits and losses associated with it, as well as assess the market characteristics. The assumptions, simulations and opinions contained in this publication constitute the sole judgment of Deutsche Bank Polska S.A.'s / persons preparing it as at the date of publication of this document which is subject to change without a requirement to publish it. Any and all projections are based on assumptions pertaining to market conditions and there is no guarantee that any projected results will be achieved. Past performance is not a guarantee of future results.

Deutsche Bank Polska S.A. represents that the information presented above should not be in any case treated by the Client as Deutsche Bank Polska S.A.'s recommendation or advice. This publication may not be duplicated or distributed in any way, in particular through mass media, without the prior written consent of Deutsche Bank Polska S.A., al. Armii Ludowej 26, 00-609 Warsaw, NIP no. 676-01-07-416, District Court for the capital city of Warsaw, 12th Corporate Division of the National Court Register, file number KRS 0000022493, share capital PLN 1,744,449,384 paid up in full.

Analyst Certification

The views expressed in this report accurately reflect the personal views of the undersigned lead analyst(s). In addition, the undersigned lead analyst(s) has not and will not receive any compensation for providing a specific recommendation or view in this report. Arkadiusz Krześniak