Deutsche Bank Polska S.A.

Poland

Market Commentary



Date 22 May 2019

Arkadiusz Krześniak

Chief Economist (+48) 22 579 9105 arkadiusz.krzesniak@db.com

Poland Daily

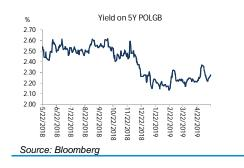
HEADLINES...

POL: The OECD raised Poland's GDP growth forecasts to 4.2% from 4.0% in 2019 and to 3.5% from 3.3% in 2020. In May's Economic Outlook the OECD confirmed their forecasts of Poland's inflation and core inflation at 3% in 2020. The OECD expects fiscal deficit in Poland at 1.4% of GDP in 2019 (up 0.6 percentage points from previous forecast) and 1.0% in 2020 (up 0.1 p.p.). The OECD recommended Poland to tighten fiscal policy in order to build fiscal buffer for years with slower economic growth that will come.

POL: In April average wage in employment sector rose by 0.4% m/m and increased by 7.1% y/y versus 5,7% y/y growth in March. Despite stronger than expected wage growth in April, the trend in wage growth is still moderately decreasing that means slower wage growth in the coming months. In April average employment in enterprises' sector was unchanged m/m and increased by 2.9% y/y. somewhat slower than expected employment growth in April combined with robust wage growth suggests that demand for labor remains strong.



Figure 2: Yield on 5Y POLGB



THE DAY AHEAD...

POL: industrial output (Apr), PPI (Apr),

UK: inflation (Apr), PPI (Apr)

USA: minutes from FOMC meeting on May 1

TODAY'S FOCUS:

Today market participants will be focusing on FOMC minutes. On a domestic side industrial production and PPI data for April will be market relevant.

Figure 3: Yield on 5Y POLGB – long term trend



Source: Bloomberg

DIARY (Today)

Country	GMT	Release	DB Expected	Actual	Consensus
POL	8:00	Industrial output (Apr)	-5.0% (7.7%)		-3.9% (9.0%)
POL	8:00	PPI (Apr)	0.3% (2.4%)		0.3% (2.4%)
UK	8:30	Inflation (Apr)	0.7% (2.2%)		0.7% (2.2%)
UK	8:30	PPI (Apr)	0.3% (2.3%)		0.3% (2.3%)
USA	18:00	FOMC minutes	,		,

Source: Deutsche Bank Estimates and Bloomberg Finance LP



Foreign Exchange

Today in the morning the zloty was unchanged versus the USD and was 0.1% weaker versus the EUR compared to the last NBP fixing. The zloty should be moving within a range of PLN4.2950-4.3200 per EUR today.

The EUR slightly firmed versus the USD ahead of speech of ECB President Draghi and ahead of publication of FOMC minutes.

Fixed Income

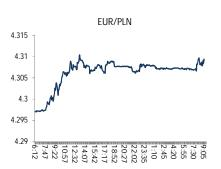
The yields on Poland's government bonds remained practically unchanged in all tenors. At switching auction on May 23 the Finance Ministry will offer government bonds series OK0521, PS1024, DS1029, WZ0525 and WZ0528.

Interest Rates

Today the O/N bid rate should be within a range of 1.20%-1.35%. Swap rates rose remained practically unchanged across the curve.

Equities

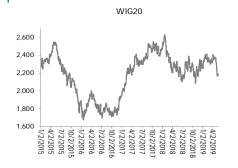
Yesterday the Dow Jones index rose by 0.77% and the S&P 500 index was 0.85% up. Today in the morning the FTSE index was 0.41% up, the CAC 40 index was 0.06% down and the DAX index was 0.08% down. Today the Nikkei index increased by 0.05%. Today in the morning the WIG20 index fell by 0.34% and the WIG index was 0.21% down.







Source: Bloomberg



Source: Bloomberg

Polish local market data 22 May 2019 (7:30 GMT)

Currency				USD/PLN			EUR/PLN		
(mid)	Today	Last fixing	Change	forwards	bid	offer	forwards	bid	offer
USD/PLN	3.8633	3.8625	0.0%	SPOT	3.8629	3.8637	SPOT	4.3088	4.3096
EUR/PLN	4.3092	4.3055	0.1%	S/N	3.8625	3.8633	S/N	4.3097	4.3106
GBP/PLN	4.8925	4.9038	-0.2%	1W	3.8622	3.8630	1 W	4.3104	4.3113
CHF/PLN	3.8209	3.8235	-0.1%	1 M	3.8597	3.8607	1 M	4.3162	4.3173
SEK/PLN	0.4002	0.3992	0.2%	2M	3.8565	3.8575	2M	4.3237	4.3249
NOK/PLN	0.4407	0.4395	0.3%	3M	3.8531	3.8542	3M	4.3316	4.3328
DKK/PLN	0.5770	0.5765	0.1%	6M	3.8444	3.8464	6M	4.3539	4.3563
CAD/PLN	2.8816	2.8764	0.2%	12M	3.8304	3.8332	12M	4.4012	4.4057
CZK/PLN	0.1672	0.1669	0.1%						
						1-day	T-bills	Today's	1-day
				WIBOR	Last fixing	change	(mid)	opening	change
EUR/USD	1.1154	1.1147	0.1%	O/N	1.61 %	0 bp			
USD/JPY	110.40	110.12	0.3%	1W	1.59 %	0 bp			
GBP/USD	1.2664	1.2696	-0.3%	1 M	1.64 %	0 bp	1 M		
USD/CHF	1.0113	1.0102	0.1%	3M	1.72 %	0 bp	3M	%	bp.
EUR/JPY	123.15	122.75	0.3%	6M	1.79 %	0 bp	6M	%	bp.
EUR/GBP	0.8808	0.8780	0.3%	9M	1.81 %	0 bp	9М	%	bp
USD/CAD	1.3407	1.3428	-0.2%	12M	1.87 %	0 bp	12M	%	bp
FRAs	Last				Today's	1-day	T-Bonds	Today's	1-day
(mid)	closing			IRS (mid)	opening	change	(mid)	opening	change
1X2	1.67	1X7	1.79	2Y	1.84 %	-1 bp	2Y	1.68 %	1 bp
2X3	1.67	3X9	1.79	5Y	2.05 %	-1 bp	5Y	2.26 %	-1 bp
1X4	1.72	6X12	1.80	10Y	2.39 %	0 bp	10Y	2.90 %	0 bp
3X6	1.72			5Y-2Y	22 bp	0 bp			
6X9	1.74			10Y-5Y	34 bp	1 bp			
9X12	1.75			10Y-2Y	56 bp	0 bp			



Appendix 1

Important Disclosures

Additional information available upon request

Deutsche Bank Polska S.A. represents that the data contained in this publication are of information nature only, and the content presented herein does not constitute an offer within the meaning of Art. 66 of the Civil Code of 23 April 1964, an invitation to offer or a recommendation to enter into any transaction. This publication may not be treated as advice and does not perform any function of advice. All information used in this publication has been obtained from generally accessible sources which are generally recognized as reliable. Deutsche Bank Polska S.A. has exercised due diligence to verify the above information and bring it up to date, but it disclaims any and all liability for its accuracy or completeness, or for any damage that the Client or third parties may incur as a result of decisions made in reliance on the information contained in this publication.

The transactions or products listed herein may not be appropriate for all investors. Before making a decision on entering into a transaction or acquiring a product the Client should, without relying only on the information provided in this publication, make an independent assessment of the economic risk of such transaction and his ability to incur it, its tax and legal nature, the legal consequences of the transaction and potential benefits and losses associated with it, as well as assess the market characteristics.

The assumptions, simulations and opinions contained in this publication constitute the sole judgment of Deutsche Bank Polska S.A.'s / persons preparing it as at the date of publication of this document which is subject to change without a requirement to publish it. Any and all projections are based on assumptions pertaining to market conditions and there is no guarantee that any projected results will be achieved. Past performance is not a guarantee of future results.

Deutsche Bank Polska S.A. represents that the information presented above should not be in any case treated by the Client as Deutsche Bank Polska S.A.'s recommendation or advice. This publication may not be duplicated or distributed in any way, in particular through mass media, without the prior written consent of Deutsche Bank Polska S.A., al. Armii Ludowej 26, 00-609 Warsaw, NIP no. 676-01-07-416, District Court for the capital city of Warsaw, 12th Corporate Division of the National Court Register, file number KRS 0000022493, share capital PLN 1,744,449,384 paid up in full.

Analyst Certification

The views expressed in this report accurately reflect the personal views of the undersigned lead analyst(s). In addition, the undersigned lead analyst(s) has not and will not receive any compensation for providing a specific recommendation or view in this report. Arkadiusz Krześniak