### Deutsche Bank Polska S.A.

Poland

Market Commentary

## **Poland Daily**

#### HEADLINES...

POL: In January 2019 there was PLN6.6bn surplus in central budget after PLN8.8bn surplus in January 2018. Budget revenue were PLN38.7bn (10% of plan) and expenditures were PLN32.1bn (7.7% of plan). VAT revenues were 12.6% up yoy, PIT revenues were 15.4% up yoy and CIT revenues were 2.8% up yoy. Total tax revenues increased by 7.9% yoy in January.

POL: In February 2019 manufacturing PMI fell to 47.6 pts from 48.2 pts in January and remained for a fourth month in a row below neutral 50pts threshold. A decline in PMI index in February stemmed mainly from further decline in new orders, in particular export orders that has been declining for 7 months. Industrial output has been falling fourth month in a row. In February employment and purchase indices dropped while stocks of finished products rose fast. In February pressure on rise in costs of production alleviated. Producers' confidence deteriorated and expectations for output and orders in 12 month horizon were scaled down.

POL: The Central Statistical Office confirmed Q4 GDP growth at 0.5% QoQ and 4.9% yoy. In Q4 2018 personal consumption rose by 4.3% yoy, fixed investments rose by 6.7% yoy, exports increased by 8.9% yoy and import rose by 9.0% in real terms. In Q4 2018 consumption contributed 3 percentage points, accumulation added 1.7 p.p. and net exports added 0.2 p.p. to GDP growth.

#### THE DAY AHEAD ...

POL: Manufacturing PMI (Feb) CZK: GDP(Q4), Manufacturing PMI (Feb) HUN: GDP(Q4), Manufacturing PMI (Feb) EMU: Manufacturing PMI (Feb), inflation (Feb) USA: Manufacturing PMI (Feb), Univ. Michigan Consumer Sentiment (Feb) **TODAY'S FOCUS:** 

Today market participants will be focusing on series of PMIs from Europe and the US and on US consumer sentiment and inflation from the euro-zone.

#### **DIARY (Today)**

Country	GMT	Release	DB Expected	Actual	Consensus
POL	7:00	Manufacturing PMI (Feb)	47.9	47.6	48.1
EMU	8:00	Manufacturing PMI (Feb)	49.2	49.3	49.2
EMU	9:00	Inflation (Feb)	(1.5%)		(1.5%)
USA	13:45	Manufacturing PMI (Feb)	53.7		53.7
USA	14:00	Consumer Sentiment (Feb)	96.0		95.9

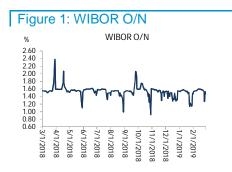
Source: Deutsche Bank Estimates and Bloomberg Finance LP

#### Date

1 March 2019

#### Arkadiusz Krześniak

Chief Economist (+48) 22 579 9105 arkadiusz.krzesniak@db.com



#### Source: Bloomberg

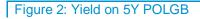




Figure 3: Yield on 5Y POLGB – long term trend





#### Foreign Exchange

Today in the morning the zloty was 0.1% weaker versus the USD and was 0.2% firmer versus the EUR compared to the last NBP fixing. The zloty should be moving within a range of PLN4.2900-4.3200 per EUR.

The USD firmed as economic growth in the euro zone decelerated and as risk aversion rose due to increase in geopolitical risks.

#### **Fixed Income**

The yields on Poland's government bonds rose by 3bps in 2-year and 5-year sectors and increased by 5bps in 10-year one.

#### **Interest Rates**

Today the O/N bid rate should be within a range of 1.20%-1.35%. Swap rates were 5bps and 8bps up respectively in 5-year and 10-year sectors.

#### Equities

Yesterday the Dow Jones index closed 0.27% down and the S&P 500 index decreased by 0.28%. Today in the morning the FTSE index was 0.46% up, the CAC 40 index was 0.56% up and the DAX index was 0.89% up. Today the Nikkei index rose by 1.02%. Today in the morning the WIG20 index rose by 0.24% and the WIG index was 0.32% up.



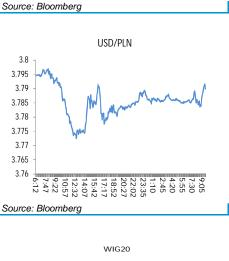
4.325

4.32 4.315

4.31

4.305 4.3 4 295

4.29





#### Polish local market data 1 March 2019 (7:30 GMT)

Currency				USD/PLN			EUR/PLN		
(mid)	Today	Last fixing	Change	forwards	bid	offer	forwards	bid	offer
USD/PLN	3.7888	3.7853	0.1%	SPOT	3.7883	3.7893	SPOT	4.3042	4.3051
EUR/PLN	4.3047	4.3120	-0.2%	S/N	3.7882	3.7892	S/N	4.3044	4.3053
GBP/PLN	5.0214	5.0350	-0.3%	1W	3.7875	3.7885	1W	4.3057	4.3067
CHF/PLN	3.7861	3.8013	-0.4%	1M	3.7846	3.7858	1 M	4.3112	4.3123
SEK/PLN	0.4103	0.4118	-0.4%	2M	3.7809	3.7821	2M	4.3181	4.3193
NOK/PLN	0.4428	0.4432	-0.1%	3M	3.7772	3.7785	3M	4.3246	4.3261
DKK/PLN	0.5770	0.5778	-0.1%	6M	3.7662	3.7682	6M	4.3453	4.3477
CAD/PLN	2.8830	2.8748	0.3%	12M	3.7458	3.7488	12M	4.3888	4.3925
CZK/PLN	0.1681	0.1683	-0.1%						
						1-day	T-bills	Today's	1-day
				WIBOR	Last fixing	change	(mid)	opening	change
EUR/USD	1.1362	1.1391	-0.3%	O/N	1.46 %	-7 bp			
USD/JPY	111.91	110.79	1.0%	1W	1.55 %	0 bp			
GBP/USD	1.3253	1.3301	-0.4%	1M	1.64 %	0 bp	1M		
USD/CHF	1.0007	0.9958	0.5%	3M	1.72 %	0 bp	3M	%	bp
EUR/JPY	127.15	126.20	0.7%	6M	1.79 %	0 bp	6M	%	bp
EUR/GBP	0.8573	0.8564	0.1%	9M	1.82 %	0 bp	9M	%	bp
USD/CAD	1.3142	1.3167	-0.2%	12M	1.87 %	0 bp	12M	%	bp
FRAs	Last				Today's	1-day	T-Bonds	Today's	1-day
(mid)	closing			IRS (mid)	opening	change	(mid)	opening	change
1X2	1.64	1X7	1.79	2Y	1.82 %	2 bp	2Y	1.65 %	3 bp
2X3	1.64	3X9	1.79	5Y	2.12 %	6 bp	5Y	2.31 %	3 bp
1X4	1.72	6X12	1.79	10Y	2.50 %	9 bp	10Y	2.96 %	5 bp
3X6	1.72			5Y-2Y	30 bp	5 bp			
6X9	1.72			10Y-5Y	39 bp	2 bp			
9X12	1.72			10Y-2Y	69 bp	7 bp			

# Appendix 1

#### **Important Disclosures**

#### Additional information available upon request

Deutsche Bank Polska S.A. represents that the data contained in this publication are of information nature only, and the content presented herein does not constitute an offer within the meaning of Art. 66 of the Civil Code of 23 April 1964, an invitation to offer or a recommendation to enter into any transaction. This publication may not be treated as advice and does not perform any function of advice. All information used in this publication has been obtained from generally accessible sources which are generally recognized as reliable. Deutsche Bank Polska S.A. has exercised due diligence to verify the above information and bring it up to date, but it disclaims any and all liability for its accuracy or completeness, or for any damage that the Client or third parties may incur as a result of decisions made in reliance on the information contained in this publication.

The transactions or products listed herein may not be appropriate for all investors. Before making a decision on entering into a transaction or acquiring a product the Client should, without relying only on the information provided in this publication, make an independent assessment of the economic risk of such transaction and his ability to incur it, its tax and legal nature, the legal consequences of the transaction and potential benefits and losses associated with it, as well as assess the market characteristics.

The assumptions, simulations and opinions contained in this publication constitute the sole judgment of Deutsche Bank Polska S.A.'s / persons preparing it as at the date of publication of this document which is subject to change without a requirement to publish it. Any and all projections are based on assumptions pertaining to market conditions and there is no guarantee that any projected results will be achieved. Past performance is not a guarantee of future results.

Deutsche Bank Polska S.A. represents that the information presented above should not be in any case treated by the Client as Deutsche Bank Polska S.A.'s recommendation or advice. This publication may not be duplicated or distributed in any way, in particular through mass media, without the prior written consent of Deutsche Bank Polska S.A., al. Armii Ludowej 26, 00-609 Warsaw, NIP no. 676-01-07-416, District Court for the capital city of Warsaw, 12th Corporate Division of the National Court Register, file number KRS 0000022493, share capital PLN 1,744,449,384 paid up in full.

#### **Analyst Certification**

The views expressed in this report accurately reflect the personal views of the undersigned lead analyst(s). In addition, the undersigned lead analyst(s) has not and will not receive any compensation for providing a specific recommendation or view in this report. Arkadiusz Krześniak