Deutsche Bank Polska S.A.

Poland

Market Commentary

Poland Daily

HEADLINES...

POL: According to the Eurostat, public debt to GDP ratio in Poland fell to 49.4% in Q3 2018 from 50.4% in Q2 2018. In Q3 2017 public debt to GDP ratio in Poland was 51.9%. In Q3 2018 public debt amounted to PLN1028bn, general government deficit was 0.8% of GDP versus 0.7% of GDP in Q2 2018. In Q3 2018 public debt to GDP ratio in euro-zone was 86.1% and amounted to 80.8% in the EU28.

POL: Retail sales for December 2018 rose by 12.9% mom and increased by 4.7% yoy coming much below market consensus view of 8.1% yoy growth in nominal retail sales. Real retail sales for December were also much weaker than expected and rose by 3.9% yoy (versus expected 6.9% yoy growth).

THE DAY AHEAD ...

POL: Retail sales (Dec), real retail sales (Dec) HUN: Average wage (Nov) DEU: ZEW index (Jan) USA: Existing Home Sales (Dec)

TODAY'S FOCUS:

Today economic calendar contains retail sales for December from Poland, ZEW index from Germany for January and existing home sales from the US for December.

DIARY (Today)

Country	GMT	Release
HUN	7:00	Average wage (Nov)
POL	8:00	Retail sales (Dec)
DEU	9:00	ZEW index (Jan)
USA	14:00	Existing Home Sales (Dec)
Courses Douteshe D	ul Catingatas	and Dia anah ang Finanaa I D

Date

22 January 2019

Arkadiusz Krześniak

Chief Economist (+48) 22 579 9105 arkadiusz.krzesniak@db.com





Figure 2: Yield on 5Y POLGB

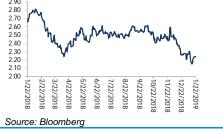
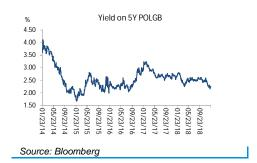


Figure 3: Yield on 5Y POLGB - long term trend



Country HUN	GMT 7:00	Release Average wage (Nov)	DB Expected	Actual (10.4%)	Consensus (10.2%)
POL	8:00	Retail sales (Dec)	15.5% (7.2%)	12.9% (4.7%)	16.5% (8.1%)
DEU	9:00	ZEW index (Jan)	-21.0		ζ γ
USA	14:00	Existing Home Sales (Dec)	-0.8%		-1.5%
Source: Deutsche B	ank Estimates	and Bloomberg Finance LP			



Foreign Exchange

Today in the morning the zloty was 0.1% firmer versus the USD and was 0.2% stronger versus the EUR compared to the last NBP fixing. Today the zloty should be moving within a range of PLN4.2750-4.3000 per EUR.

The USD marginally firmed versus the EUR as there were no market moving data releases.

Fixed Income

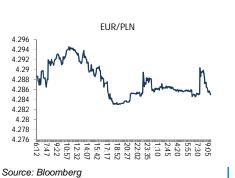
The yields on Poland's government bonds were 1bp up in all tenors.

Interest Rates

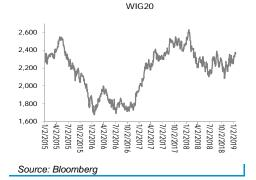
Today the O/N bid rate should be within a range of 1.00%-1.30%. Swap rates were 1bp up in all tenors.

Equities

Today in the morning the FTSE index fell by 0.25%, the CAC index decreased by 0.21% and the DAX index was 0.10% down. Today the Nikkei index fell by 0.47%. Today in the morning the WIG20 index increased by 0.19% and the WIG index was 0.16% up.







Polish local market data 22 January 2019 (7:30 GMT)

Currency				USD/PLN					EUR/PLN				
(mid)	Today	Last fixing	Change	forwards	bid		offer		forwards	bid	offe	r	
USD/PLN	3.7713	3.7751	-0.1%	SPOT	3.7707		3.7718		SPOT	4.2835	4.284	5	
EUR/PLN	4.2840	4.2928	-0.2%	S/N	3.7706		3.7717		S/N	4.2837	4.284	17	
GBP/PLN	4.8627	4.8457	0.3%	1W	3.7699		3.7710		1W	4.2851	4.286	52	
CHF/PLN	3.7830	3.7844	0.0%	1M	3.7674		3.7688		1 M	4.2913	4.292	26	
SEK/PLN	0.4179	0.4185	-0.2%	2M	3.7648		3.7662		2M	4.2984	4.299	8	
NOK/PLN	0.4391	0.4407	-0.4%	3M	3.7620		3.7636		3M	4.3066	4.308	33	
DKK/PLN	0.5738	0.5750	-0.2%	6M	3.7527		3.7551		6M	4.3296	4.332	24	
CAD/PLN	2.8287	2.8409	-0.4%	12M	3.7334		3.7364		12M	4.3773	4.382	22	
CZK/PLN	0.1673	0.1677	-0.3%										
							1-day		T-bills	Today's	1-da	У	
				WIBOR	Last fixing		change		(mid)	opening	chan	ge	
EUR/USD	1.1360	1.1371	-0.1%	O/N	1.47 9	%		bp					
USD/JPY	109.47	109.67	-0.2%	1W	1.53 9	%		bp					
GBP/USD	1.2894	1.2836	0.4%	1M	1.64 9	%		bp	1 M				
USD/CHF	0.9972	0.9975	0.0%	3M	1.72 9	%		bp	3M		%	I	bp
EUR/JPY	124.35	124.71	-0.3%	6M	1.79 9	%		bp	6M		%	I	bp
EUR/GBP	0.8810	0.8859	-0.5%	9M	1.82 9	%		bp	9M		%	I	bp
USD/CAD	1.3333	1.3288	0.3%	12M	1.87 9	%		bp	12M		%	I	bp
FRAs	Last				Today's		1-day		T-Bonds	Today's	1-da	У	
(mid)	closing			IRS (mid)	opening		change		(mid)	opening	chan	ge	
1X2	1.63	1X7	1.78	2Y	1.79 9	%		bp	2Y	1.40	%	1	bp
2X3	1.63	3X9	1.78	5Y	2.08	%		bp	5Y	2.24	%	11	bp
1X4	1.71	6X12	1.77	10Y	2.45 9	%		bp	10Y	2.87	%	1	bp
3X6	1.71			5Y-2Y	29 I	bp		bp					
6X9	1.70			10Y-5Y	38 H	bp		bp					
9X12	1.71			10Y-2Y	66 k	bp		bp					

Appendix 1

Important Disclosures

Additional information available upon request

Deutsche Bank Polska S.A. represents that the data contained in this publication are of information nature only, and the content presented herein does not constitute an offer within the meaning of Art. 66 of the Civil Code of 23 April 1964, an invitation to offer or a recommendation to enter into any transaction. This publication may not be treated as advice and does not perform any function of advice. All information used in this publication has been obtained from generally accessible sources which are generally recognized as reliable. Deutsche Bank Polska S.A. has exercised due diligence to verify the above information and bring it up to date, but it disclaims any and all liability for its accuracy or completeness, or for any damage that the Client or third parties may incur as a result of decisions made in reliance on the information contained in this publication.

The transactions or products listed herein may not be appropriate for all investors. Before making a decision on entering into a transaction or acquiring a product the Client should, without relying only on the information provided in this publication, make an independent assessment of the economic risk of such transaction and his ability to incur it, its tax and legal nature, the legal consequences of the transaction and potential benefits and losses associated with it, as well as assess the market characteristics.

The assumptions, simulations and opinions contained in this publication constitute the sole judgment of Deutsche Bank Polska S.A.'s / persons preparing it as at the date of publication of this document which is subject to change without a requirement to publish it. Any and all projections are based on assumptions pertaining to market conditions and there is no guarantee that any projected results will be achieved. Past performance is not a guarantee of future results.

Deutsche Bank Polska S.A. represents that the information presented above should not be in any case treated by the Client as Deutsche Bank Polska S.A.'s recommendation or advice. This publication may not be duplicated or distributed in any way, in particular through mass media, without the prior written consent of Deutsche Bank Polska S.A., ul. Lecha Kaczynskiego 26, 00-609 Warsaw, NIP no. 676-01-07-416, District Court for the capital city of Warsaw, 12th Corporate Division of the National Court Register, file number KRS 0000022493, share capital PLN 1,744,449,384 paid up in full.

Analyst Certification

The views expressed in this report accurately reflect the personal views of the undersigned lead analyst(s). In addition, the undersigned lead analyst(s) has not and will not receive any compensation for providing a specific recommendation or view in this report. Arkadiusz Krześniak